

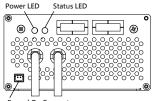
# MACHIN User's Manual \*\*Battery Charger

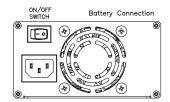
### LFP-2430 LiFePO4 Battery Charger User's Manual

#### **▶** Features

- 1. Adopts the most advanced Switching-Mode control technology
- 2. Meets International Energy Efficiency and the efficiency can up to 91%@230VAC).
- 3. Design, Develop and Made in Taiwan.
- 4. Forced On Charging Mode: The BMS of Lithium Battery will cut off the ouput when it is low voltage, over current or short circuit. To solve this situation, you could use this mode.
- 5. Smart Charging Mode: Increase the battery efficiency and extend the service life effectively.
- 6. Detecting Battery Status: If there is charging error, it will stop charging and faulty signal on.
- 7. Over-temperature Protection: When temperature is exceeded, it will lower down the output to protect the charger
- 8. Reverse Polarity Protection: If the battery clamps are wrongly connected, it will ensure the battery and charger will not damage.
- 9. Spark Protection: When battery clamps connect with the battery or touch together. there will be no spark.
- Disconnecting Protection: When charger and clamps are accidently disconnecting, the charger will back to standby mode automatically.

#### How to use





Forced On Connector

- 1. Connect the AC plug and turn the <code>『ON/OFF</code> Switch』 to ON and check if the Power LED is light.
- 2. Connect the output connector with battery and check if Status LED turns to Red.
- 3. When charging is completed, the Status LED will turn to green and cut off the output.
- 4. Connector Short Circuit: Use Forced On Charging Mode and it will back to Normal Charging after 60 seconds.

Connctor Open Circuit: Do not use Forced On Charging Mode.

#### ► LED Indicator

Power LED (RED)		
Light On	Connect with AC Power	
Status LED (RED and GREEN)		
RED Light On	Charging	
RED Light Flash	Battery or Charger is faulty	
GREEN Light On	Charging is completed	

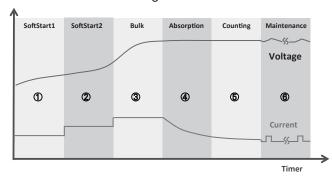
#### Troubleshooting

No.	Problem	Solution	
1	Power LED does not light on when properly connected	Check if AC plug is well-connected or if there is no power in AC socket Check if 『ON/OFF Switch』 is in the ON position	
2	Status LED does not light on when properly connected	Check if output connector and battery are well-connected Check if connection is correctly, do not reverse polarity Check if battery voltage is within operating range	
3	Status LED is flashing after charging	Please turn 『ON/OFF Switch』 to off and turn on again. If the Status LED is still flashing, then the charger should be faulty.	
※ If there is still problem happens, please contact with original purchaser.			

#### **▶** Charging Curve

- 1. Softstart 1: Detecting the battery condition automatically. If the battery is ok to charge, it will charge by small current.
- 2. Softstart 2: Soft start mode, detecting proper charging mode for the battery.
- 3. Bulk: Charging with maximum current, the current is fixed according to the maximum capability of the charger.
- 4. Absorption: Charging with constant voltage and declining current to equalize and maximize up the battery capacity.
- 5. Counting: It will cut off after counting 10 minutes and charging completed signal on.
- 6. Maintenance: Battery maintenance mode. When battery lower than 26.4V, it will restart charging.

#### Charge Curve



#### MASHIN ELECTRIC CORP.

10-33, Dashanjiao, Madou Dist, Tainan 721, TAIWAN R.O.C TEL:+886-6-5702066 FAX:+886-6-5702840

E-mail: mashin@mashin.com.tw Website: www.mashin.com.tw





# LFP-2430 LiFePO4 Battery Charger User's Manual

# Specification

	Model No	LFP - 2430
	Charge Voltage	29.2V
Output (Charging	Charge Current Range	30A
Mode)	Rated Maximum Power	876W
	Efficiency	> 91% @ 230Vac (Typical)
	Input Voltage range	100 ~ 240Vac
Input	Input Frequency Range	47 ~ 63Hz
	Input Current Rating	10A /115V AC 5A / 230V AC
	Power Factor	0.99 @ 115V AC / 0.95 @230V AC
	Disconnect	YES, No Charge and sparks when battery disconnect or short
	Over Temperature	Derating current by MCU, if internal temperature is too high; turn off charger and indicator error LED on.
Protections	Over Voltage	Shut down output.
	Polarity Reverse	YES, No Charge.
	Short Circuit	YES, No Charge.
	Wrong Battery Protection	YES. (No Charge When Battery Voltage < 15V or > 30V)
	Operating Temperature	-20 ~ 40°C.
Environment	Operating Humidity	10 ~ 95%RH.
Environment	Vibration	10~500HZ,2G/P-P,3 axes,15min sweep without malfunction.
	Shock	20G/Package
	Power on LED Sign	The Red LED is fixed lighting.
LED Status	Full Charged Sign	The Bi-LED bright Green.
Indicator	Charging Sign	The Bi-LED bright RED.
	Fault LED Sign	The Bi-LED is flashing RED.
	Safety Standards	compliance to IEC60335-2-29
Cofoto 9 FMC	Withstand Voltage	Meet I/P-O/P: 3 K VAC I/P-FG: 1.5KVAC O/P-FG: 0.5KVAC
	Isolation Resistance	Meet I/P-O/P,I/P-FG,O/P-FG: 100M ohms / 500VDC at 25°c.
Safety & EMC	EMI Conduction & Radiation	EN55022
	Harmonic Current	Compliance to EN61000-3-2
	EMS Immunity	Compliance to EN61000-4-2,3,4,5,6,8,11 Light industry level,criteria A
Communcation	Forced on	"Open" : Normally works. "Short" : To turn on output for one minute.
	MTBF	LiFePO4 Battery
	Type of Batteries	150k hours min.MIL-HDBK-217F(25°c)
Others	Dimension(L*W*H)mm	307*129*67 mm
Others	Package(L*W*H)	374*200*82 mm
	Weight(N.W.)	2.4 kgs
Remark	1.All specification measured at nominal 230Vac input and 25°c ambient.	



#### MASHIN ELECTRIC CORP.

10-33, Dashanjiao, Madou Dist, Tainan 721, TAIWAN R.O.C TEL:+886-6-5702066 FAX:+886-6-5702840 E-mail: mashin@mashin.com.tw

Website: www.mashin.com.tw